

Climate Heritage K Working Group 3

BUILDING REUSE IS CLIMATE ACTION!

Why recycling buildings makes carbon sense, and rapid carbon reduction to net zero makes the case for building reuse.

October 8, 2021

Building Reuse is Climate Action! FRIDAY, 8 OCTOBER | 3:00 PM BST

In the run-up to COP26, Join our Climate Heritage Mobilisation @ Climate Fridays Webinar Series!



FEATURED SPEAKERS:



Mark Thompson Brandt MTBA Associates



Lori Ferris Goody Clancy



Nathan Lott Preservation Resource Center of New Orleans



Stephanie Phillips City of San Antonio Office of Historic Preservation



Shanon Miller City of San Antonio

THIS WEBINAR ORGANISED BY CLIMATE HERITAGE NETWORK WORKING GROUP WORKING GROUP 3.







#ClimateHeritage



INTRODUCTION - SPEAKERS

- Mark Thompson Brandt, OAA, RAIC, FAPT-RP, LEED AP, CAHP, Principal, Sr. Conservation Architect & Urbanist, MTBA Associates Architects, Ottawa
- Lori Ferriss, AIA, PE, LEED AP BD+C,

Director of Sustainability and Climate Action, Goody Clancy, Boston

Stephanie Phillips

Senior Specialist, City of San Antonio Office of Historic Preservation

• Nathan Lott

Head of public policy research and advocacy, **Preservation Resource Center of New Orleans**



AGENDA: Building Reuse is Climate Action

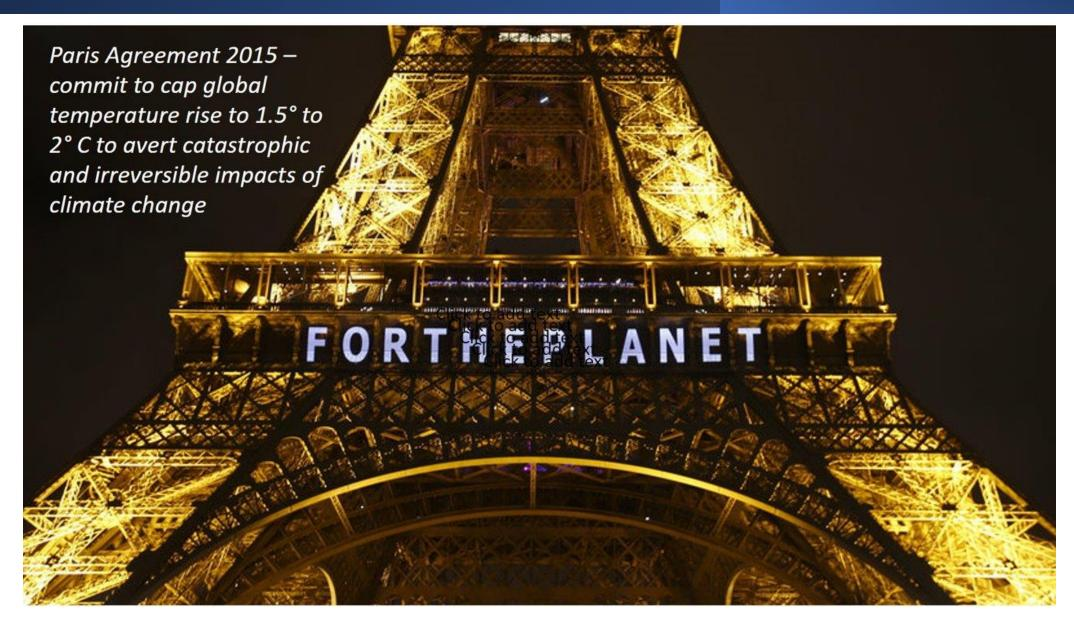


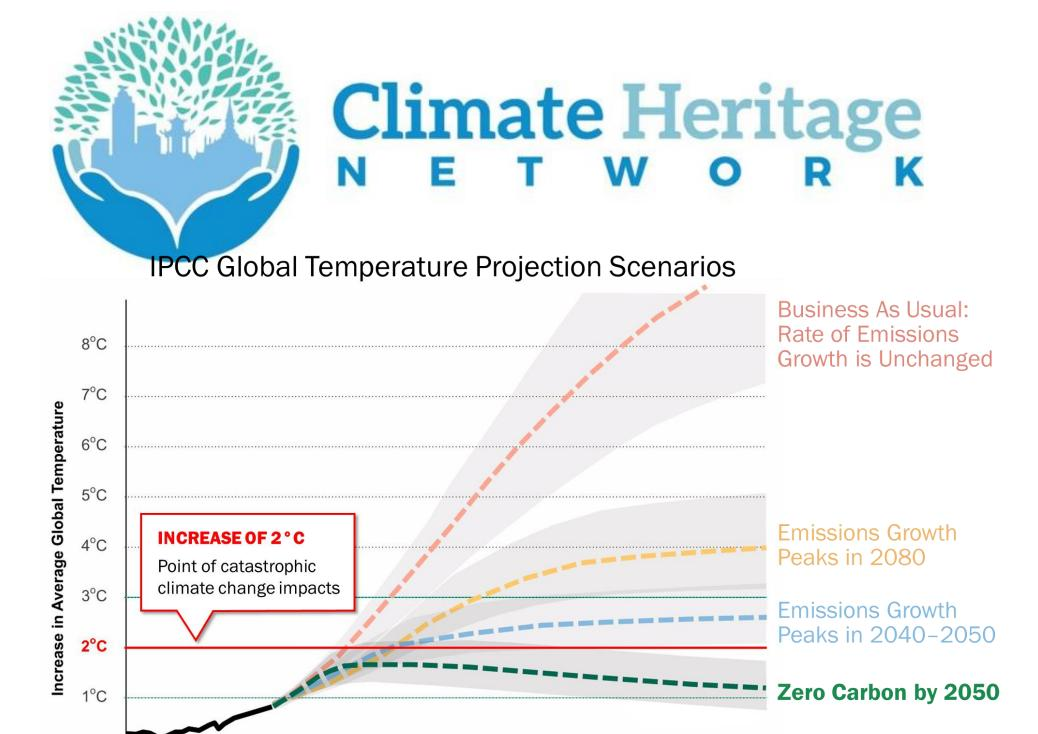
LEARNING FROM CASE STUDIES





INTRODUCTION: CONTEXT



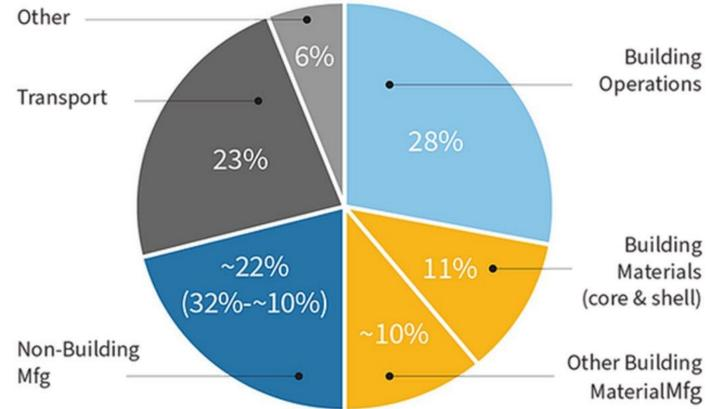


Source: IPCC 2013, Representative Concentration Pathways (RCP); Stockholm Environment Institute (SEI), 2013; Climate Analytics and ECOFYS, 2014.

Note: Emissions peaks are for fossil fuel CO2-only emissions.



Climate Heritage



Adapted from 2019 Global Status Report, Global Alliance for Building and Construction (GABC) and Architecture 2030.

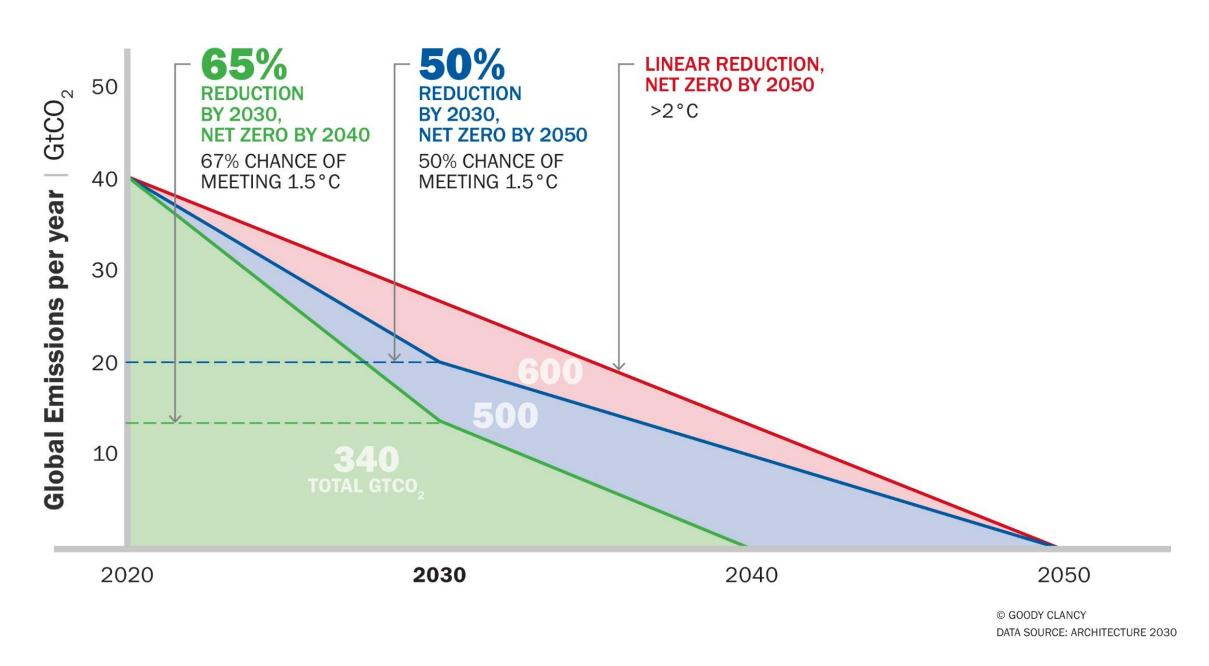


Reusing and retrofitting an existing building can result in a 70%–85% reduction in embodied carbon emissions compared to new construction.

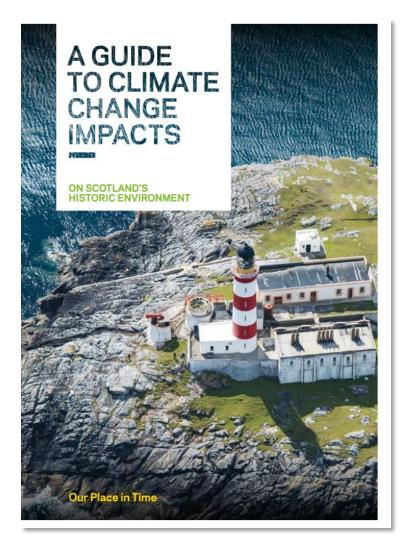
- ZERO NET CARBON COLLABORATION FOR EXISTING & HISTORIC BUILDINGS, 2019

Building Reuse is Climate Action: **Tools and Data**

The Time Value of Carbon



Loss of Cultural Heritage



The First Official Climate Refugees in the U.S. Race Against Time

A Native American tribe struggles to hold on to their culture in a Louisiana bayou while their land slips into the Gulf of Mexico.



source: Isle de Jean Charles Resettlement Program

The Reuse Imperative

We have a lot of buildings:

- $\sim 235 \text{ billion } \text{m}^2$
- they are not very efficient
- we can't afford to replace them all
- we can't afford to leave them alone

We build a lot of buildings:

- ~ 6 billion m²/yr
- more efficient to operate, but not to build
- we can't afford to keep building them all



Definitions: Carbon

Carbon $\approx CO_2 e = Greenhouse Gases \approx CO_2$

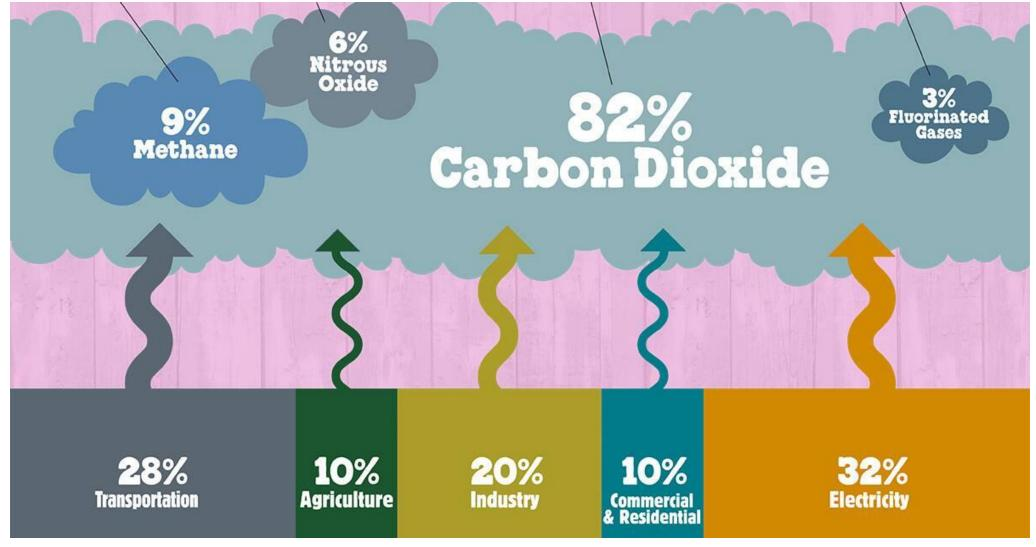


Image credit: Ben & Jerry's

Definitions: Embodied Carbon

The **carbon footprint of a material**, greenhouse gas emissions from extraction, processing, transportation, fabrication, and assembly and end-of life of a material or product.



Image credit: Skanska

Definitions: Operational Carbon


The greenhouse gas emissions resulting from energy used to heat, cool, light, power, and otherwise use a building.



Image credit: Skanska

Definitions: Avoided Impacts

Environmental impacts avoided by making one choice over another (e.g. carbon emissions savings resulting from rehabilitation and upgrade of an existing building compared to demolition and construction of a new structure).

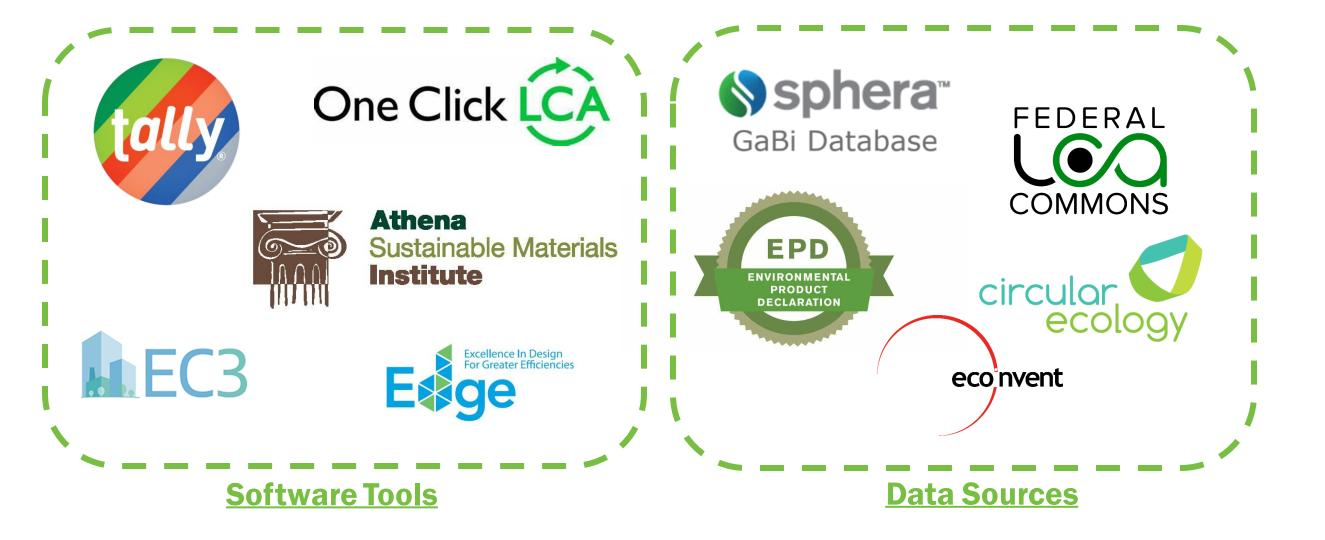


Definitions: Life Cycle Assessment

An analysis technique to assess environmental impacts associated with all the stages of a product's life, from raw material extraction through materials processing, manufacture, distribution, use, and end of life



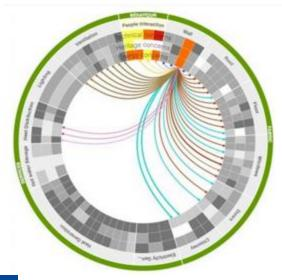
Available Tools and Data – Life Cycle Assessment



Available Tools and Data – Tools for Heritage Structures










HIBERATLAS: inspiration and practical advice for the renovation of historic buildings







Compares:

- Embodied carbon
- Operational carbon
- Avoided carbon

Existing, Reuse & New Scenarios

- Existing Baseline Building
- Reuse & Retrofit Existing
- Replace Existing w/New

Development team:

Larry Strain, Siegel & Strain Architects, Erin McDade Architecture 2030, Lori Ferriss, Goody Clancy



What it Does

Evaluates total carbon emissions of existing building reuse compared to new construction

Who it's For

- Public officials
- Planners
- Preservation officers
- Buildingowners
- Real estate developers
- Building industry professionals





BUILDING SITE & PROJECT USE TYPE

Click in the white cells to select from a dropdown menu or enter information about your building site and planned project use type.

State	Massachusetts				
Zip Code	2115				
Primary Use Type	Education				
Existing Building Floor Area	18,000 sf				
Operational Timeline	15 years				
	key climate dates: 2030 & 204				

ABOUT THE EXISTING BUILDING RETROFIT

Click in the white cells to select from a dropdown menu or enter information about retrofitting the existing building. Embodied emissions and operational energy values associated with each selection will automatically populate to the right.

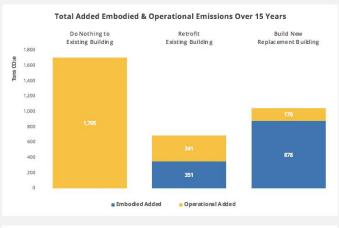
Retrofit	Building	Floor	Area	18,000 sf

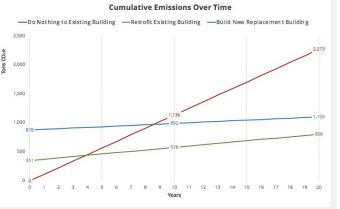
EMBODIED PERFORMANCE: EFFIC	CIENCY UPGRADES	kg/m2
Mechanical & Electrical 🕯	All New	45
Envelope i	Major Upgrade w/ Curtain Wall	15
EMBODIED PERFORMANCE: COR	E & SHELL RENOVATION	kg/m2
Interior ⁱ	All New: 0% Retained	50
Cladding ⁱ	Minor - Punched openings: new Winc	25
Structure i	Minor: Heavy Structure, concrete / s	50
	total embodied emissions / m2 i	210
OPERATIONAL PERFORMANCE		kBtu/sf-
Baseline EUI	Defaults to CBECS 2003, or enter own EUI	8 5
Performance Target ⁱ	80% Better than Baseline	17
	total operational emissions / m2	kg/m2 204

ABOUT THE NEW BUILDING

Click in the white cells to select from a dropdown menu or enter information about building a new building. Embodied emissions and operational energy values associated with each selection will automatically populate to the right.

New Building Floor Area	18,000 sf	
EMBODIED PERFORMANCE		kg/m2
Building Type & Structure <i>i</i>	Mid Rise	500
	total embodied emissions i	525
	total embodied emissions	525
OPERATIONAL PERFORMANCE	total embodied emissions	kBtu/sf-y
OPERATIONAL PERFORMANCE Baseline EUI	Defaults to Code Average, or enter own EUI	
		kBtu/sf-y
Baseline EUI i	Defaults to Code Average, or enter own EUI	kBtu/sf-yr
Baseline EUI i	Defaults to Code Average, or enter own EUI	kBtu/sf-yr 43 9







	EMBODIED EMISSIONS (CO2e, cradle to gate)		OPERATIONAL EMISSIONS (CO2e, 15 years)			TOTAL EMISSIONS		
	Added kg/m2	Added Tons	Total Tons	(kB	EUI tu/sf-yr)	Added	Total Tons	Tons CO2e 15 years
Do Nothing	0	0	0	٣	85	1,705	1,705	1,705
Retrofit Existing	210	351	351	٣	17	341	341	692
Build New Replacement	525	878	878	٣	9	170	170	1,048

User Interface:

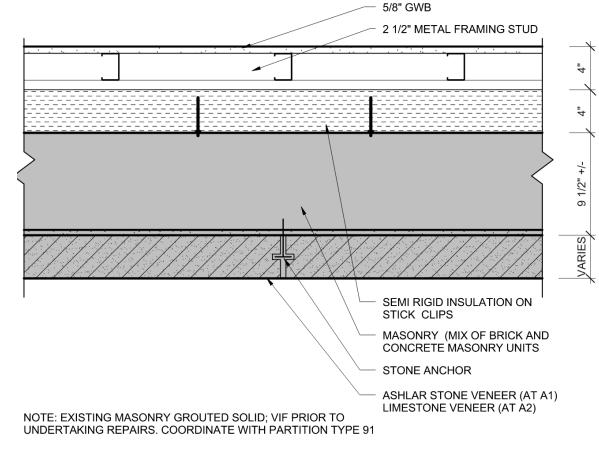
- Excel dashboard with drop down menus
- A menu of renovation and upgrade options
- Four new building options
- Options for operational efficiency
- Embodied carbon modifiers





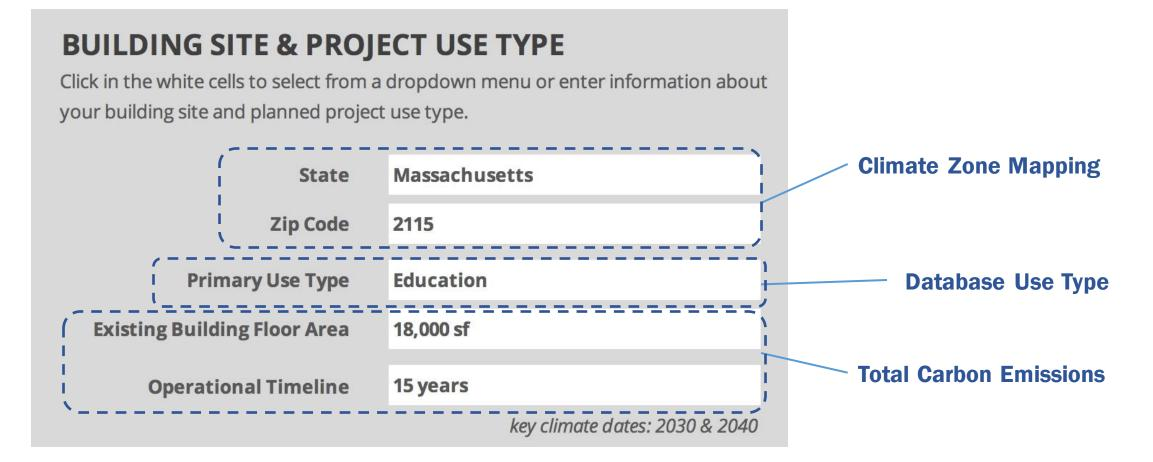


- Scope of renovation included:
- New windows with high-performance glazing
- Insulating interior face of exterior walls
- Roof insulation
- New VRF units and high-efficiency condensing boilers
- Preserved 86% of structure and enclosure
- Reduced operational energy use by 70%



WALL TYPE A1 & A2 - PARTITION TYPE 91 ON EXISTING MASONRY WALL







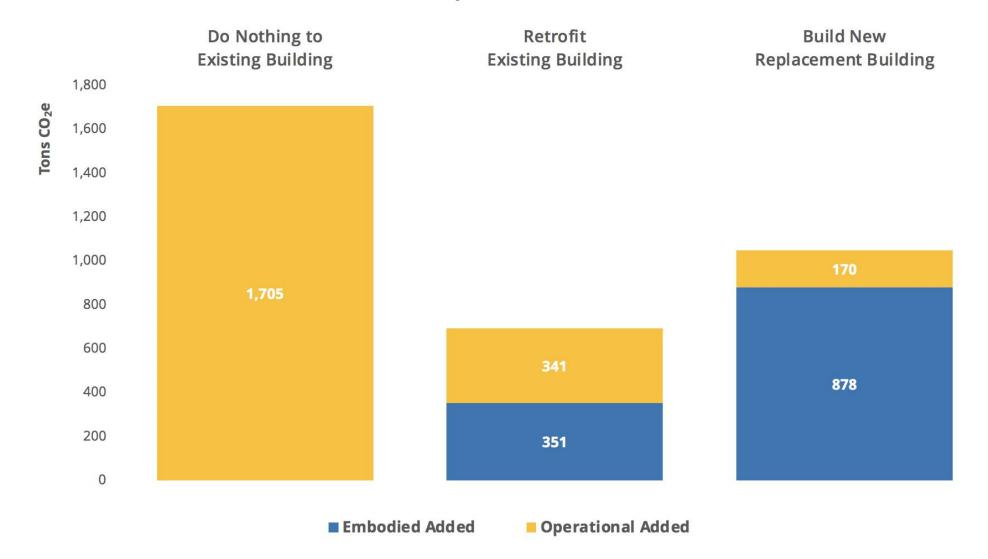
ABOUT THE EXISTING BUILDING RETROFIT Click in the white cells to select from a dropdown menu or enter information about retrofitting the existing building. Embodied emissions and operational energy values associated with each selection will Size of Renovated Building automatically populate to the right. for Total Emissions **Retrofit Building Floor Area** 18,000 sf EMBODIED PERFORMANCE: EFFICIENCY UPGRADES kg/m2 Mechanical & Electrical AllNew 45 **Embodied Carbon of Renovation** Major Upgrade w/ Curtain Wall Envelope *i* 15 EMBODIED PERFORMANCE: CORE & SHELL RENOVATION kg/m2 No Upgrade All New: 0% Retained Interior 50 Minor: Finishes Only Cladding Major: 50% retained **Drop down** 40 Minor: 75% Retained Minor: Heavy Structure, concrete / steel Structure 50 menu Major: 50% Retained All New: 0% Retained total embodied emissions / m2 225 OPERATIONAL PERFORMANCE kBtu/sf-yr Defaults to CBECS 2003, or enter own EUI 85 **Baseline EUI Operational Energy of** 80% Better than Baseline Performance Target 17 **Renovation to Convert to** kg/m2 **Operational Emissions** total operational emissions / m2 204

27 | Building Data for Climate Action | NATIONAL TRUST CONFERENCE, OCTOBER 1, 2021



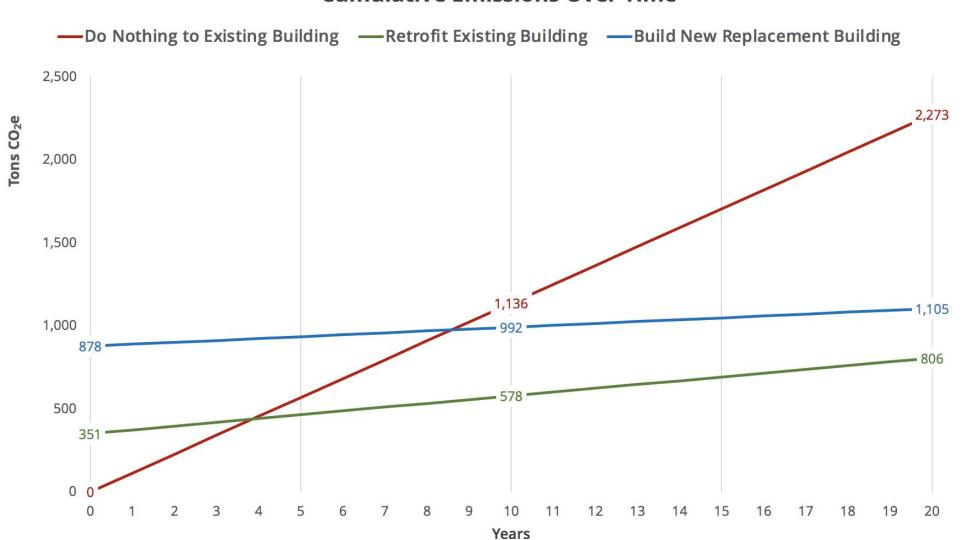
ABOUT THE NEW BUILDING Size of New Building for Click in the white cells to select from a dropdown menu or enter information about building a new **Total Emissions** building. Embodied emissions and operational energy values associated with each selection will automatically populate to the right. **New Building Floor Area** 23,450 sf **Embodied Carbon of New Building** EMBODIED PERFORMANCE kg/m2 Building Type & Structure *i* Mid Rise 500 Light Mixed 550 total embodied emissions Mid Rise **Drop down High Carbon** menu **OPERATIONAL PERFORMANCE** kBtu/sf-yr Defaults to Code Average, or enter own EUI Baseline EUI 18 **Operational Energy of New** Zero Net Carbon Performance Target 0 **Building to Convert to** kg/m2 **Operational Emissions** total operational emissions 0





Total Added Embodied & Operational Emissions Over 15 Years





Cumulative Emissions Over Time

Next Steps

- Web application development
- Expansion to additional geographic regions
 - Energy use data
 - Typical retrofit actions
 - Building typologies
- Ongoing data collection

Visit **znccollaboration.org** to sign up for updates!

Building Reuse is Climate Action: Case Studies

Case Study: Sir John A. MacDonald Building

Ottawa, Ontario, Canada



Inherently Sustainable Features:

- Thermal mass from triple wythe masonry walls
- Durable, robust, reusable materials
- Daylighting and passive resilience
- Embodied energy of building elements
- Prime downtown location, close to public transit





Images: ZNCC Case Studies: Sir John A. MacDonald Building, Ottawa, NORR + MTBA Report

Case Study: Sir John A. MacDonald Building

Ottawa, Ontario, Canada




Key Strategies for Sustainable Rehabilitation:

- Reducing landfill via extremely high percentage of retained materials
- Augmenting building envelope effectiveness
- Rehabilitating large bronze and steel windows
- Retaining durable, natural exterior and interior materials
- Customizing a hybrid energy efficient mechanical and electrical systems specifically for this building/use
- Installing automated building control systems
- Installing water conserving fixtures
- Installing radiant floor system
- Using high albedo roofing material
- Leveraging inherently sustainable existing features



Case Study: Sir John A. MacDonald Building

Ottawa, Ontario, Canada





Images: ZNCC Case Studies: Sir John A. MacDonald Building, Ottawa, NORR + MTBA Report



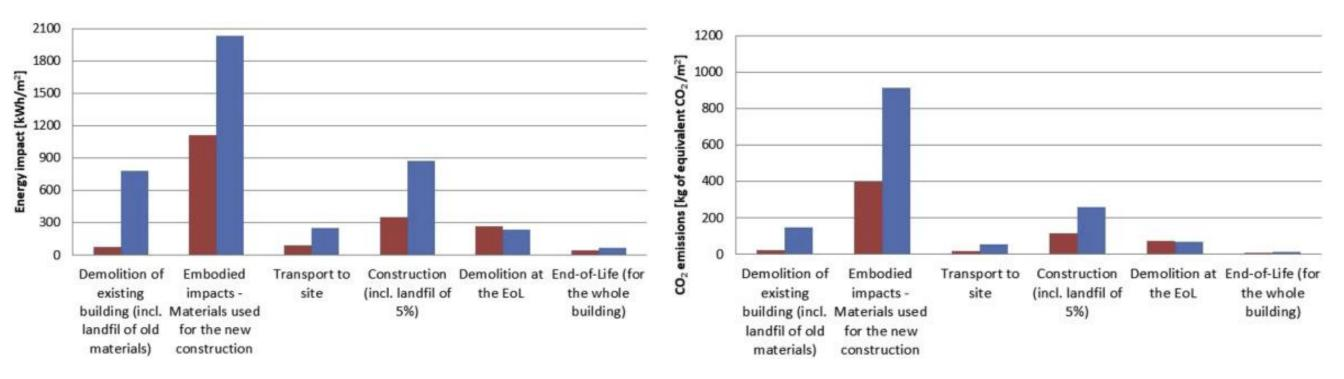
Brussels, Belgium








Brussels, Belgium





Case Study: Maydestone Apartments

Sacramento, California, USA





Case Study: Maydestone Apartments

Sacramento, California, USA

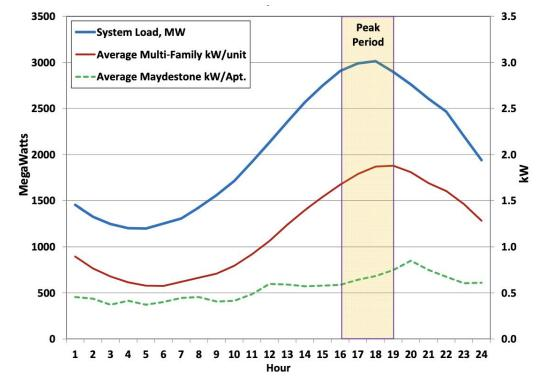


Figure 3-2 Peak Day Demand Profile Comparisons of System, Multi-Family, and Maydestone



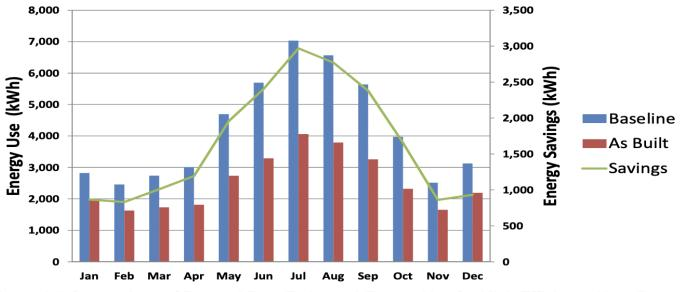



Figure 4-7 Comparison of Pre and Post Estimated Energy Use for High Efficiency Heat Pumps

Case Study: Maydestone Apartments

Sacramento, California, USA





Images: https://www.comstocksmag.com/article/rising-ashes / https://www.comstocksmag.com/article/hidden-treasures



Valencia, Spain

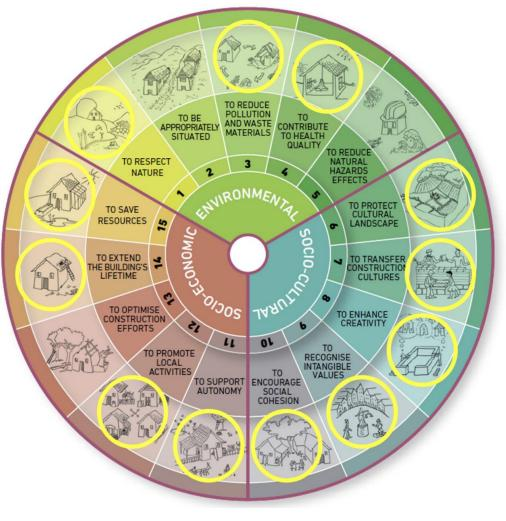




Images: <u>www.esg.pt/versus/pdf/versus_heritage_for_tomorrow.pdf</u>

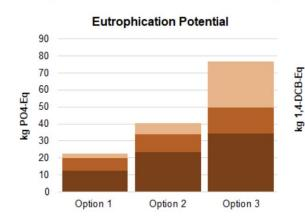
Case Study: The Segsa House

Valencia, Spain



Acidification Potential

demolition of the refurbished building
 small demolition/demolition at the existing building
 product and construction of the refurbished building



Human Toxicity

25,000.0

20.000.0

15,000.0

10,000.0

5,000.0

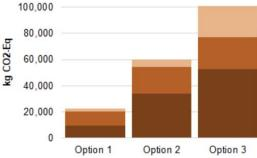
0.0

Option 1

Option 2

Option 3

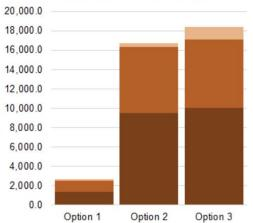
kg 1,4-DCB-Eq

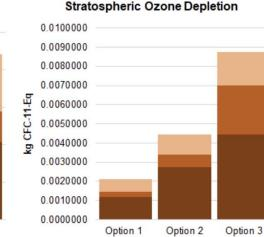


Global Warming Potential

120,000

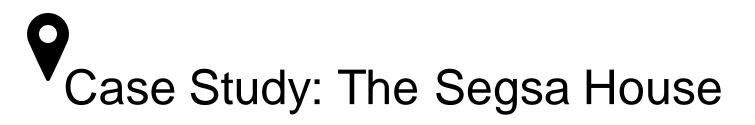
Freshwater Aquatic Ecotoxicity






Climate Heritage

Images: www.esg.pt/versus/pdf/versus heritage for tomorrow.pdf



Valencia, Spain








Images: <u>www.esg.pt/versus/pdf/versus_heritage_for_tomorrow.pdf</u>

Case Study: Kelso House Climate Heritage Learning Lab *(in progress)*

San Antonio, Texas, USA

Climate Heritage



Images: City of San Antonio Office of Historic Preservation / Power of Preservation Foundation

Case Study: Kelso House Climate Heritage Learning Lab *(in progress)*

San Antonio, Texas, USA







Images: City of San Antonio Office of Historic Preservation / Power of Preservation Foundation

Case Study: Kelso House Climate Heritage Learning Lab *(in progress)*

San Antonio, Texas, USA







Images: City of San Antonio Office of Historic Preservation / Power of Preservation Foundation

Building Reuse is Climate Action: Developing Policy Context

Policy – Actors and Actions



Universities

•

Museums / Sites

- Building Codes
- Restrictions on Products
- Taxes on Property
- Pollution Taxes or Limits
- Carbon Offsets
- Divestment

REGULATION & COSTS

INVESTMENT & INCENTIVES



Policy – Examples of Good Practice

WHAT?

 ✓ The Heritage Energy Counter: specialized energy consultants for immovable heritage
 ✓ Government sponsor: Flanders (Belgium)
 ✓ ErfgoedEnergieloket

GOAL?


 Training and supporting restoration architects in the energy optimizations of heritage buildings

WHY GOOD PRACTICE?

Climate Heritage

 Holistic approach: heritage values, energetic efficiency and building physics mutually influence each other

✓ Education



Policy – Examples of Good Practice

✓ Heritage Energy Efficiency Tool (HEET)

- Government Lead: Oxford City Council
- <u>Heritage Energy Efficiency Tool (HEET)</u>
 <u>Oxford City Council</u>

- Helping to assess energy efficiency improvements for historic buildings
- Target audience: owners of buildings in the city of Oxford

WHY GOOD PRACTICE?

imate Heritag

WHAT?

GOAL?

- The tool acknowledges that historic buildings need to be incorporated in the goal to reduce carbon emissions by 2050, across all sectors by 80%
- "Historic buildings play their part in a national built environment with less carbon emissions."





Policy – Examples of Good Practice

 ✓ "Mosquées et bâtiments verts"
 ✓ Political partner: The Moroccan Ministry of Energy, Mines and Sustainable development
 ✓ <u>1909-Factsheet-Mosquées-Bâtiments-Verts-</u> FR.pdf (giz.de)

Reducing the energy bill of mosques

 Promoting renewable energies, increasing energy efficiency, creating jobs

WHY GOOD PRACTICE?

WHAT?

GOAL?

- Assoun mosque in Rabat: interventions lowered the energy bill by 60%
- Exemplary in the way it deals with sacred heritage ad energy efficiency
- Social and economic factors are incorporated: creating jobs + education +sensibilisation



Climate Heritage

CONCLUSIONS

* Heritage conservation professionals have the skills to design interventions into existing buildings while retaining value; hence they would make good leaders to help scale up deep green retrofit, rehab and reuse of the massive inventory of existing buildings

**L.C.A. tools, C.A.R.E. and Versus methodology allow holistic building fleet management for higher impact investments with fewer unintended negative consequences

**Heritage buildings can be laboratories for innovation at a time when society needs to scale-up building performance retrofits

**Heritage buildings and actors can also help educate the public and increase understanding and support for building reuse as climate action



THANK YOU!

Working Group 3 Members:

Aase Hofeldt-Eskevik	Daniel Herrera	Jean Carroon	Mohammad Safi Ul Alam
Adala Leeson	Dima Cook	Joe Jack Williams	Morwenna Slade
Alice Tofts	Douglas Phillips	Jordi Mallarach	Natalie Feinberg Lopez
Allison Arlotta	Elodie Héberlé	Julianne Polanco	Nathan Lott
Andrea Carmen	Emily Guy	Kara Kempski	Nigel Griffiths
Andrés Litvak	Euan Leitch	Kate Sector	Paula Seidel
Andrew Potts	Ewan Hyslop	Katherine Carter	Peter Cox
Aneta Nerguti	Ewelina Pekala	Keolu Fox	Piet Geleyns
Anna Donarelli	Fernando Vegas Lopez-Manzanares	Lori Ferriss	Sara Crofts
Carl Elefante	Franziska Haas	Margaret Woodruff	Shanon Miller
Caroline Engel Purcell	Geoff Rich	Mark Thompson Brandt	Stéphane L. Pressault
Catherine Ross	Hannah Fluck	Mark Huck	Stephanie Phillips
Chris Warden	Heather Holdridge	Marte Boro	Susan Ross
Chris Weibe	Ibrahim Tchan	Mauro García Santa Cruz	Tessa De Marie
Christophe Rivet	Inge Appermont	Melissa Morancy	
	Ione Stiegler, FAIA	Michael Netter	

WG3 "WORKING" SLIDES

Full print size is U.S. legal, landscape orientation

Website/Library/Resources/Outreach

Resource/Article	Description	Link	Category	Media	Proposed by
Building Resilience Guidelines	Six examples of Project Case Studies	Building Resilience			Susan Ross
HES Inform Guides		Inform Guides			Katherine Carter
HES Sort Guides		Short Guides			Katherine Carter
HES Technical Papers		Technical Papers			Katherine Carter
HES Refurbishment Case Studies		<u>Refurbishment Case</u> <u>Studies</u>			Katherine Carter
HES Planning Guidelines	Planning Guidelines	Historic Environment Policy Statement			Katherine Carter
HES Planning Guidelines	Planning Guidelines	Managing Change in the Historic Environment: Use and Adaptation of Listed Buildings			Katherine Carter
Elliot Jones: article	<i>"5 Ways to Reduce Embodied Carbon on Your Next Building Project"</i>				
Larry Strain, FAIA: article	<u>"10 Steps to reducing</u> embodied carbon"				

